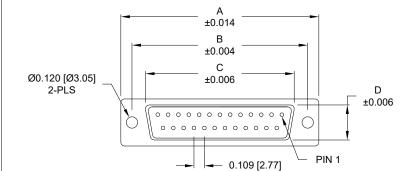
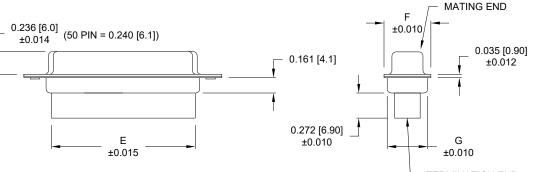
DESCRIPTION: FEMALE // STANDARD DSUB // CRIMP AND POKE





		DIMENSIONS						
No. OF PINS	UNITS	А	В	С	D	Е	F	G
9	inch	1.213	0.984	0.642	0.311	0.618	0.496	0.429
9	mm	30.80	24.99	16.30	7.90	15.70	12.60	10.90
15	inch	1.541	1.312	0.970	0.311	0.933	0.496	0.429
15	mm	39.15	33.32	24.65	7.90	23.70	12.60	10.90
25	inch	2.087	1.852	1.512	0.311	1.496	0.496	0.429
20	mm	53.00	47.04	38.40	7.90	38.00	12.60	10.90
37	inch	2.728	2.500	2.157	0.311	2.142	0.496	0.429
57	mm	69.30	63.50	54.80	7.90	54.40	12.60	10.90
50	inch	2.638	2.402	2.055	0.429	2.039	0.602	0.535
50	mm	67.00	61.00	52.20	10.90	51.80	15.30	13.60

SPECIFICATIONS:

ELECTRICAL

(

ELECTRICAL.	
CURRENT RATING:	5 AMPS
CONTACT RESISTANCE:	15 mOhms MAX.
INSULATION RESISTANCE:	1,000 MOhms MIN.
OPERATING TEMPERATURE:	-50°C TO +100°C
VOLTAGE:	500 VAC FOR 1 MINUTE

MATERIALS:

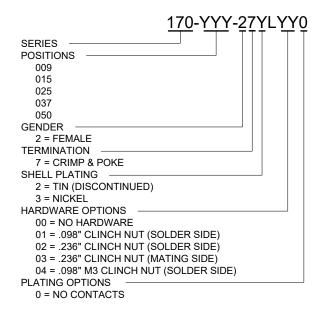
FRONT INSULATOR: **REAR INSULATOR:** PROCESS TEMP: SHELL:

PBT-BLACK, UL94V-0 RATED PA66-BLACK, UL94V-0 RATED 230°C NICKEL PLATED STEEL

COMPATIBLE WITH NORCOMP CONTACT PART NUMBERS BELOW:

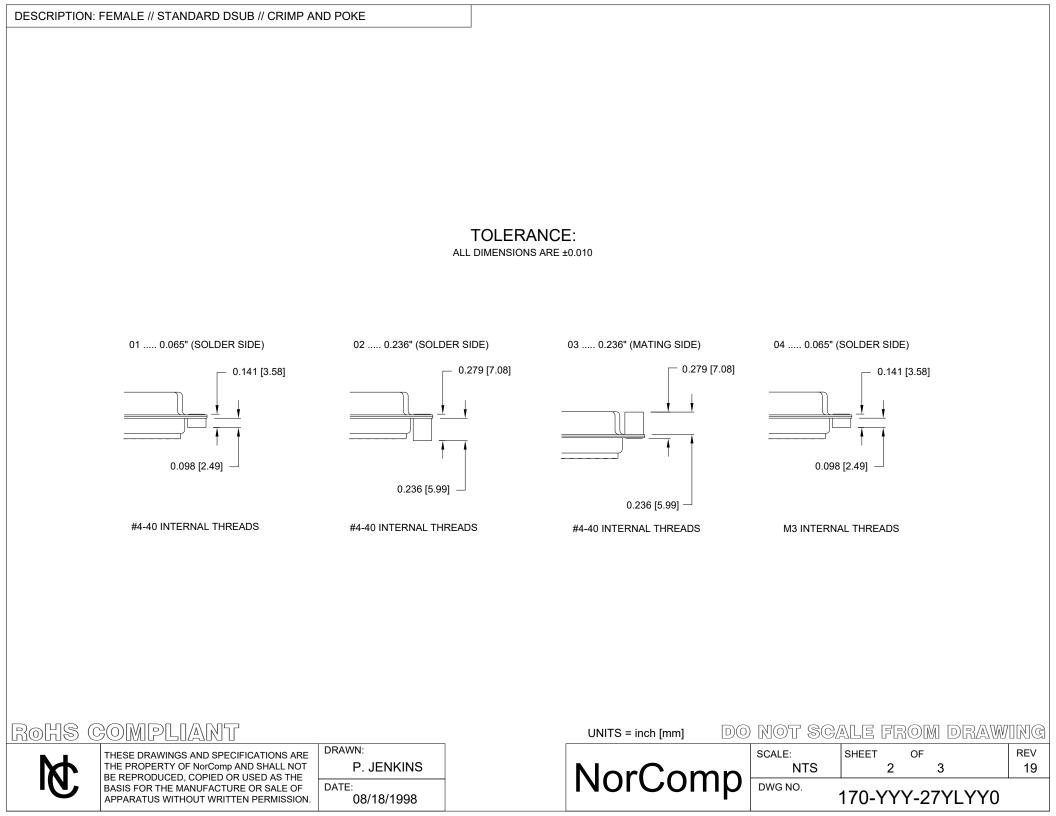
170-002-170L001	170-102-170L001
170-002-170L002	170-102-170L002
170-002-170L003	170-102-170L003
170-202-170L003	

****NOTE: CONTACTS MUST BE PURCHASED SEPARATELY** **NOTE: ASSEMBLY INSTRUCTION ON PAGE 3****



RoHS C	OMPLIANT		UNITS = inch [mm]	DO) NOT SC/	ALE FF	rom Drav	VING
	THESE DRAWINGS AND SPECIFICATIONS ARE THE PROPERTY OF NorComp AND SHALL NOT BE REPRODUCED. COPIED OR USED AS THE	DRAWN: P. JENKINS	NorCor	nn	SCALE: NTS	SHEET 1	OF 3	REV 19
	BASIS FOR THE MANUFACTURE OR SALE OF APPARATUS WITHOUT WRITTEN PERMISSION.	DATE: 08/18/1998	INDICOL	NorComp	DWG NO.	170-YY	Y-27YLYY0	

TERMINATION END



ASSEMBLY INSTRUCTIONS:

- 1. CHOOSE CONTACT THAT IS COMPATIBLE
 - a. SHOWN ON PAGE 1
- 2. USE APPROPRIATE CRIMP TOOL
- a. 170-701-170-000 (STAMPED CRIMP HAND TOOL)
- b. 170-702-170-000 (MACHINED CRIMP HAND TOOL)
- 3. FOLLOW CRIMP HAND TOOL INSTRUCTIONS
- a. FOUND ON NORCOMP WEBSITE ON 170 SERIES CONTACTS PRODUCT PAGE
- b. https://www.norcomp.net/series/170-series-contacts
- 4. ONCE CONTACT IS CRIMPED INSERT INTO HOUSING AS SHOWN BELOW:



RoHS C	OMPLIANT		UNITS = inch [mm]) NOT SC/	ale from draw	ING
Кţ	THESE DRAWINGS AND SPECIFICATIONS ARE THE PROPERTY OF NorComp AND SHALL NOT BE REPRODUCED, COPIED OR USED AS THE BASIS FOR THE MANUFACTURE OR SALE OF APPARATUS WITHOUT WRITTEN PERMISSION.	DRAWN: P. JENKINS	NorComp	SCALE: NTS	SHEET OF 3 3	REV 19
		DATE: 08/18/1998	Νοισοπρ	DWG NO.	170-YYY-27YLYY0	