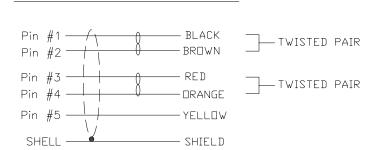


CONNECTOR 1

- 1. CONNECTOR 1: 854-005-203RLS4, MOLDED STRAIGHT HOOD, COLOR BLACK
- 2. WIRE: 26AWG, 2 1/2 TWISTED PAIRS, UL20276, FOIL/BRAID/DRAIN SHIELD, COLOR BLACK, 30V
- 3. CABLE DIAMETER : 4.60mm±0.15mm
- 4. SHIELDING: 360°
- 5. PIN DUT :

WIRING SCHEMATIC



CCA-000-MYYR209

01 = 1 METER ±12.00mm
02 = 2 METERS ±25.00mm
03 = 3 METERS ±25.00mm

**SEE PAGE 3 FOR CABLE SPECIFICATIONS

ROHS COMPLIANT

UNITS = mm

DO NOT SCALE FROM DRAWING

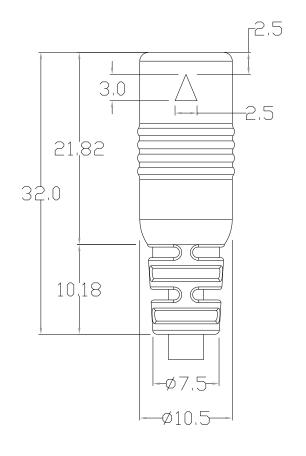


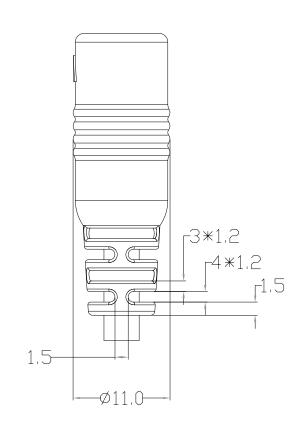
THESE DRAWINGS AND SPECIFICATIONS ARE THE PROPERTY OF NorComp AND SHALL NOT BE REPRODUCED, COPIED OR USED AS THE BASIS FOR THE MANUFACTURE OR SALE OF APPARATUS WITHOLIT WRITTEN PERMISSION

DRAWN:	DATE:	
M. SIGMON		04-1

NorComp

DWG NO	004	1	O N	3 IYYR209	5
SCALE: NTS	SHEET	1	OF	3	RE





RoHS COMPLIANT

UNITS = mm

DO NOT SCALE FROM DRAWING



THESE DRAWINGS AND SPECIFICATIONS ARE THE PROPERTY OF NorComp AND SHALL NOT BE REPRODUCED, COPIED OR USED AS THE BASIS FOR THE MANUFACTURE OR SALE OF APPARATUS WITHOUT WRITTEN PERMISSION.

DRAWN: DATE: 04-14-15

NorComp

CALE:	SHEET		OF			REV
NTS		2		3		5
WG NO.	CCA-	-00	0-N	/IYY	R209	

DESCRIPTION: M8 - FEMALE TO BLUNT - 5 POSITION - CABLE ASSEMBLY

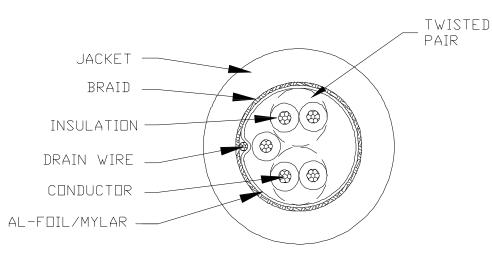
ELECTRICAL CHARACTERISTICS

VOLTAGE RATING: 30V TEMPERATURE RATING: 80°C

SPARK TEST: AC-500V/0.15 sec MIN. DIELECTRIC STRENGTH: AC-750V/1 sec MIN.

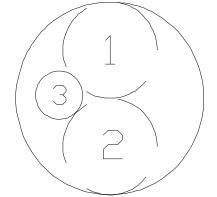
INSULATION RESISTANCE: SR-PVC: DC-500V 10 MOHM/KM MIN. AT 20°C

CONDUCTOR RESISTANCE: 26AWG-153 DHM/KM MAX. AT 25°C



COLOR CODE

- 1. BLACK * BROWN (P570 & P571)
- 2. RED * DRANGE (P572 & P573)
- 3. YELLOW (574)



ROHS COMPLIANT

DO NOT SCALE FROM DRAWING



THESE DRAWINGS AND SPECIFICATIONS ARE THE PROPERTY OF NorComp AND SHALL NOT BE REPRODUCED, COPIED OR USED AS THE BASIS FOR THE MANUFACTURE OR SALE OF APPARATUS WITHOUT WRITTEN PERMISSION.

Dig wit.	M. SIGMON

DATE: 04-14-15

NorComp

SCALE: NTS	SHEET	3)F 3		REV 5
DWG NO.	CCA-000-MYYR209				